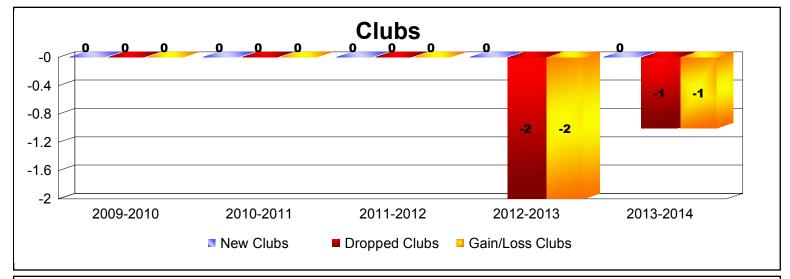
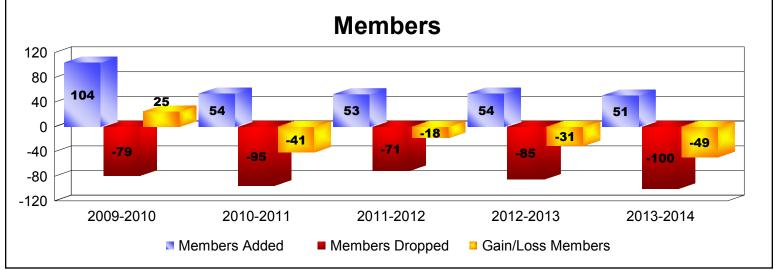
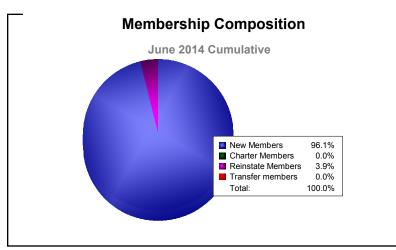
District 28 U

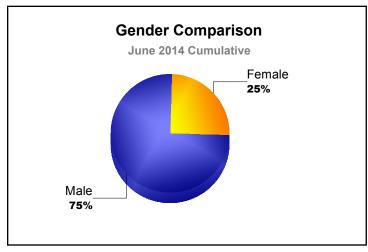
As of June 2014 Cumulative

Year	New Clubs	Dropped Clubs	Gain/ Loss Clubs	New Members	Charter Members	Reinstate Members	Transfer Members	Total Member Added	Total Members Dropped	Gain/ Loss Members
2009-2010	0	0	0	92	0	11	1	104	-79	25
2010-2011	0	0	0	50	0	4	0	54	-95	-41
2011-2012	0	0	0	52	0	0	1	53	-71	-18
2012-2013	0	-2	-2	42	4	1	7	54	-85	-31
2013-2014	0	-1	-1	49	0	2	0	51	-100	-49
Average	0	-1	-1	57	1	4	2	63	-86	-23









MBR0065 Page 1 of 1 9/2/2014 12:32:16PM